
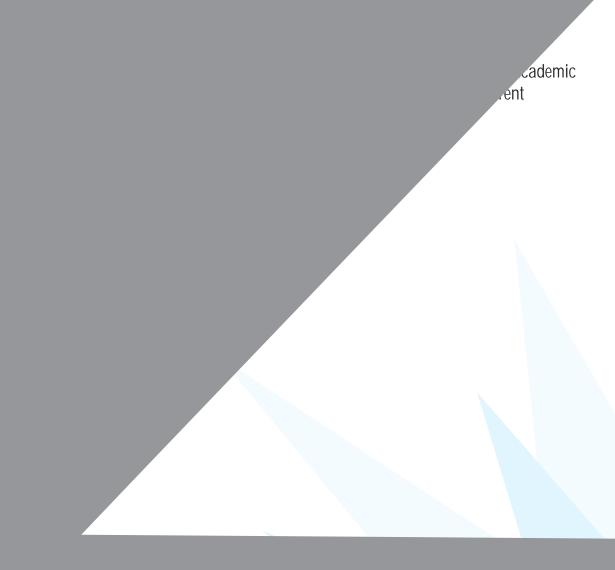
MORAVIAN COLLEGE CAREER AND CIVIC ENGAGEMENT ANNUAL REPORT 2017–2018





Hunger and Homelessness Awareness Month

200 students participated in **14** different events during this monthlong, campus-wide program.

Civic Engagement Fellowships

Each fellow serves 200 hours at one partnership



Annual outreach activities have yielded information on **358** of **446** graduates of the class of 2018—**80.27%** of the class. Numbers and percentages below are based on those **358** graduates.

Postgraduation Activity

- » Employed full-time (248) *Includes service, military, and freelance
- » Pursuing postgraduate studies (69)
- » Still seeking employment (21)
- » Employed part-time (15)
- » Not seeking employment (5)
 - Employed full-time: 69%
 - Pursuing postgraduate studies: 19%
 - Still seeking employment: 6%
 - Employed part-time: 4%
 - Not seeking employment: 2%

Postgraduate Study

The 69 graduates pursuing additional education are in the following elds of study:

- Health professions (14) »
- Business (10) »
- Education (10) »
- Humanities and » social sciences (9)
- Engineering and » mathematics (7)
- Law school (6) »
- Natural sciences (6) »
- Other (4) »
- Medical school (3) »

Graduate Schools Attending

(partial listing)

American University Berklee College of Music Charleston School of Law Clarkson University The College of New Jersey **DeSales University Drexel University Duquesne University** Fuller Theological Seminary Geisinger Commonwealth School of Medicine The George Washington University Touro College of Osteopathic

Kutztown University of Pennsylvania Lehigh University Moravian College New Jersey Institute of Technology The Pennsylvania State University University of Pittsburgh Rowan University Saint Joseph's University San Francisco Conservatory of Music Simmons University Medicine

The University of Arizona University of Baltimore School of Law University of Delaware University of Maryland Francis King Carey School of Law VCOM-The Edward Via College of Osteopathic Medicine Villanova University Washington University in St. Louis Widener University School of Law

Health professions: 20%

Humanities and social sciences: 13%

Engineering and mathematics: 10%

Education: 15%

Business: 14%

Law school: 9%

Other: 6%

Natural sciences: 9%

Medical school: 4%

Selected Employers (top 5 highlighted)

St. Luke's University Health Network (34) Lehigh Valley Health Network (15) ADP, LLC (6) AmeriCorps (4) Baker Tilly Virchow Krause, LLP (3) Penn Medicine (3) The Guardian Life Insurance Company of America (3) Access Services Allentown School District Alloy5 Allstate Insurance Company A.M. Best Company, Inc. Anthropologie Antietam School District Ardent Mills Atlantic Health System B. Braun Medical Inc. Bank of America Corporation The Bank of New York Mellon Corporation Bayhealth Bethlehem Area School District Bethlehem Police Department Blue Mountain Resort Bright Horizons Family Solutions Bupa Arabia The Catholic University of America Cedar Fair Entertainment Company The Children's Hospital of Philadelphia Chipper eld Elementary School CIIĆ ConsumerTrack Inc. Cooper University Health Care Coordinated Health Cranford Public School District Deloitte FASi East Penn Manufacturing Company East Stroudsburg University of Pennsylvania

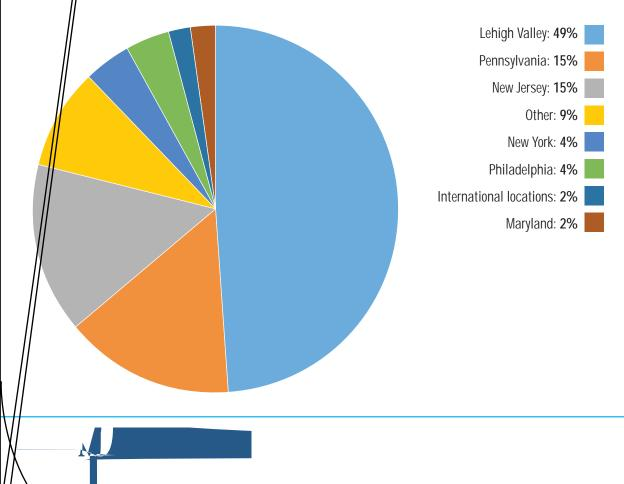
Elwyn Enterprise Holdings, Inc. Equi-librium EverythingBene ts F.W. Webb Company Faulkner Automotive Group Fellowship Community Geisinger Health Geneia LLC Greater Lehigh Valley Chamber of Commerce Gulf International Bank B.S.C. Health Network Laboratories Hershey Entertainment and Resorts HMI Technical Solutions, LLC Holcomb Behavioral Health Systems Holy Redeemer HubShout, LLC Immunomedics Jersey Shore University Medical Center JusticeWorks Family of Services Kaleidoscope Family Solutions, Inc. **KidsPeace** Knight & Moskow, P.C. L'Oréal USA Leading Edge Innovations Lehigh Valley Community Foundation Lockheed Martin Corporation Lutron Electronics Co., Inc. Mack Trucks Marriott Vacations Worldwide Corporation Matheson Tri-Gas, Inc. The MCS Group, Inc. Midvale United Methodist Church Montgomery County Public Schools Moravian College Morgan Stanley Mountain Lakes Country Day School New Jersey Hills Media Group New Jersey Jackals

New Jersev State Police New Vitae Wellness and Recovery New York Life Insurance Company New York Red Bulls New York Yankees Nihon Kohden Corporation Northampton County Northeast Pennsylvania CIL On Time Staf ng OneMain Financial The Pathway School Peaceable Kingdom People First Federal Credit Union Piramal Critical Care Pohatcong Township School Red Bull Distribution Company Revlon Saucon Valley School District Saudi Arabian Oil Co. SEL SGS SA SHI International Corp. Skin Laser & Surgery Specialists of New York and New Jersey SOS International LLC Source Communications St. Anne Catholic Church Stages Academy, LLC Star Pediatrics SunteckTTS Synergy Orthopedics Thomas Jefferson University Hospitals Tower Health Town of Phillipsburg Trend Micro Incorporated UNC Health Care Victaulic Wedgewood Communications, Inc.

Breakdown by School/Department

	Working	Graduate School	Military Service	Volunteer/ Service	Not Seeking	Still Seeking
School of Arts, Humanities, and Social Sciences						
Art	83.4%	0.0%	0.0%	8.3%	0.0%	8.3%
Economics and Business	78.3%	10.3%	2.1%	1.0%	3.1%	5.2%
English	78.6%	7.1%	0.0%	0.0%	0.0%	14.3%
History	100.0%	0.0%	0.0%	0.0%	0.0%	0.0%
Modern Languages and Literatures	100.0%	0.0%	0.0%	0.0%	0.0%	0.0%
Music	64.3%	21.4%	0.0%	0.0%	0.0%	14.3%
Philosophy	100.0%	0.0%	0.0%	0.0%	0.0%	0.0%
Political Science	0.0%	71.4%	0.0%	0.0%	28.6%	0.0%
Psychology	57.6%	39.4%	0.0%	0.0%	0.0%	3.0%
Religion	0.0%	100.0%	0.0%	0.0%	0.0%	0.0%
Sociology	83.3%	16.7%	0.0%	0.0%	0.0%	0.0%
School of Natural and Health Sciences						
Biochemistry	57.1%	28.6%	0.0%	0.0%	0.0%	14.3%
Biological Sciences	61.5%	30.8%	0.0%	0.0%	0.0%	7.7%
Chemistry	25.0%	50.0%	25.0%	0.0%	0.0%	0.0%
Environmental Studies and Sciences	42.9%	42.8%	0.0%	0.0%	0.0%	14.3%
Mathematics and Computer Science	80.0%	6.7%	0.0%	0.0%	0.0%	13.3%
Neuroscience	66.7%	33.3%	0.0%	0.0%	0.0%	0.0%
Nursing and Public Health	88.5%	5.1%	0.0%	1.3%	0.0%	5.1%
Physics and Earth Science	33.3%	66.7%	0.0%	0.0%	0.0%	0.0%
Rehabilitation Sciences	11.1%	77.8%	0.0%	0.0%	0.0%	11.1%
Interdisciplinary						
Interdisciplinary	100.0%	0.0%	0.0%	0.0%	0.0%	0.0%

Geographic Distribution of Employment and Postgraduate Studies



1200 NAIN STREET • BETHLEHEM, PA 18018 • 610-861-1509 MORAVIAN EDU/CAREERCIVIC • CAREERCIVIC@MORAVIAN.EDU

